

SEND Data Workshop 29 January 2025

Understanding the SEND System Data Metrics



9:00- 9:45	Welcome,	Introduction	and purpose
------------	----------	--------------	-------------

9:45 - 10:45 How data metrics can improve services

10:45 - 11:00 Coffee Break

11:00 - 12:30 Identifying Key Data Metrics

12:30 - 13:15 Lunch Break

13:15 – 13:45 Summary from morning to data analysts

13:45 - 15:15 Data Solutions

15:15 – 15:30 Summary and Q&A



Welcome

Workshop Objectives





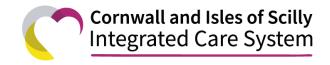
Understand the importance of data metrics in improving SEND services.

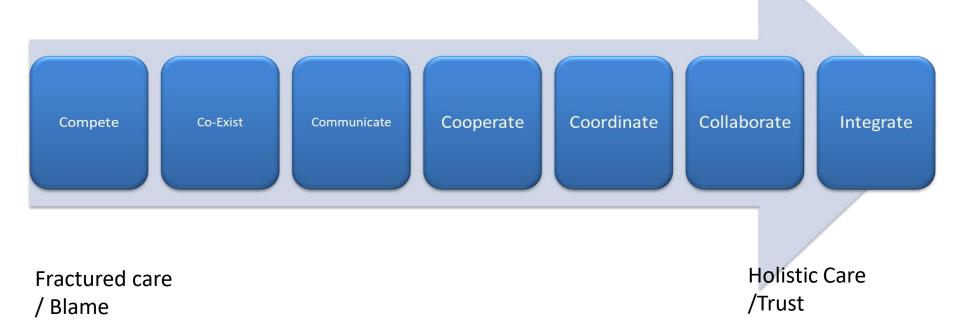
Identify key data metrics relevant to local area SEND systems.

Develop strategies for collecting, analysing, and utilizing data effectively.

Foster collaboration between health, social care and education professionals.

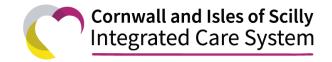
System Maturity – Context in which we develop and use data to support system planning





Trust = <u>Credibility, Reliability and Intimacy</u>
Self-Orientation





In pairs consider:

'what are the 3 most important outcomes we are trying to achieve as a SEND system?'

(2 mins each – the other takes notes)

Share back to the rest of your group / table (5 mins)

Collectively agree on 3. Write them down (3 mins)

Identify the best way to measure these outcomes either directly or using proxy measures. These might be qualitative or quantitative (8 mins)

'make the important measurable, rather than the measurable important'



Quantity

Quality

Effort

How much did we How well did we do?

do it?

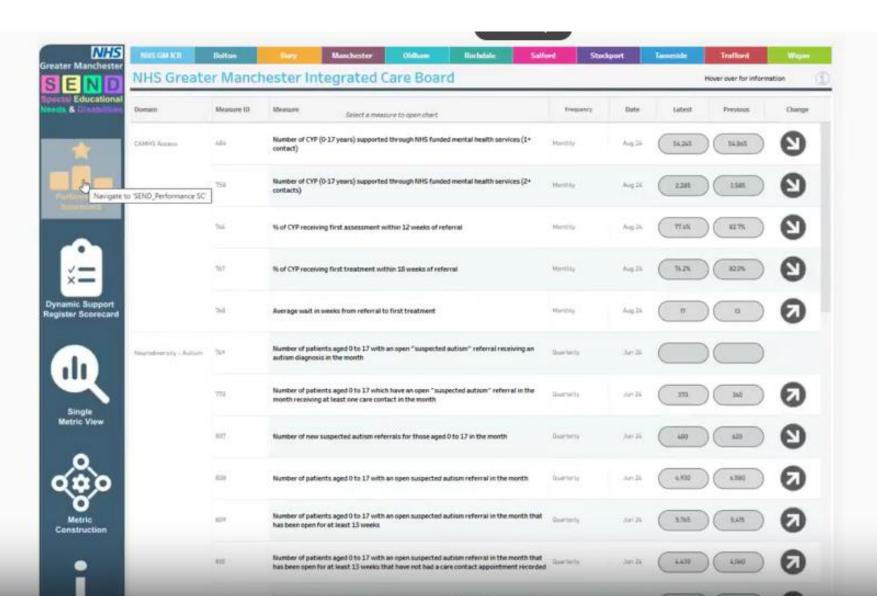
Effect

How much change / effect did we produce?

What quality of change / effect did we produce?

Greater Manchester Data & Intelligence Taskforce





Data driven decision making



As a group consider when you have used data to inform decisions or measure impact (8 mins)

Feedback from each table with one example.

Observations invited on what else, if anything, might've been needed to measure the impact on the lived experience of the child.



10:45 AM - 11:00 AM: Coffee Break




Identifying What We Need in Cornwall



- My voice is heard
- •I am able to learn
- I am healthy
- I am happy
- I feel supported
- •l am safe
- •I am in control of my life

12:30 PM - 13:15 PM: Lunch Break







Summary from the morning

How do we bring together information from all sources and how / when do we analyse it?

Identify the data we have against what we need! **Group discussion (30 mns)** What are the gaps? What are the proxy measures can we identify? Effective data collection methods. Group discussion (30 mins) The challenges and solutions in data collection of: **Outcomes User Experience** Systems (core Dashboard / North Star) Access to service (number of attendees / wait

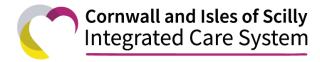
1 times / timeliness etc)





Wrap-up and Q&A

Request for interested parties to be involved in a working group



Thank you / Meur ras

If you have any questions or comments rachel.delourme@cornwall.gov.uk